www.ICPHusa.org

Student Homelessness Snapshot

November 2016



# New York Has the 3rd Highest Percentage of Homeless Students in the U.S.

This snapshot is part of a series analyzing student homelessness in all 50 states and the District of Columbia. Visit www.ICPHusa.org for more information.

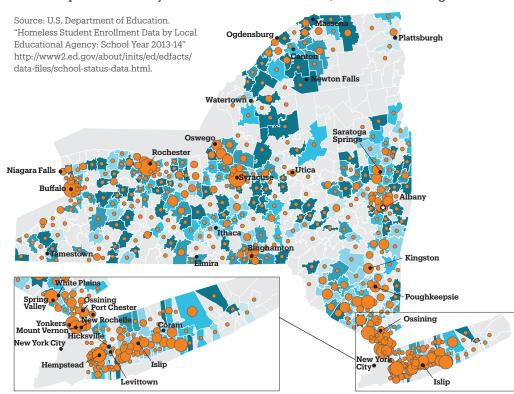
- In the 2013–14 school year, New York had 2,732,770 students enrolled in 1,015 local education agencies (school districts).¹
- That year, there were 116,700 homeless students in the state, making up 4.3% of total enrollment.
- New York had the 2nd highest number of homeless students and the 3rd highest rate of student homelessness in the U.S.
- School districts with the highest rates of student homelessness outside of NYC were Morristown Central (19%) and Hempstead Union (15%).

FIGURE 1

## Number of Homeless Students and Percent Living Doubled-Up<sup>3</sup>

By School District, SY 2013-14

In its definition of homelessness, ED includes students in shelter as well as those with no option but to stay with others in overcrowded, often unsafe living conditions.



 Outside of New York City, four school districts had over 1,000 homeless students (Hempstead Union, Syracuse City, Rochester City, and Buffalo City).

#### Statewide

Total homeless students:

#### 116,700

Percent of homeless students doubled-up:

**62**%

#### **Total Homeless Students**

- **3**-46
- **47–141**
- 142-385
- 142-385
- 386–1,072
- 1,073-2,157

#### Percent of Homeless Students Living Doubled-Up

- 16.6%-47.3%
- 47.4%-65.0%
- 65.1%-78.3%
- **■** 78.4%-91.4%
- **91.5%-100.0%**
- Fewer Than 3 Homeless Students/No Data Reported

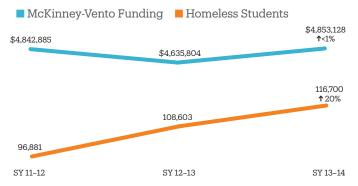
■ In 114 school districts outside of NYC, over 92% of homeless students were sleeping in a temporary doubled-up living arrangement. Four school districts had over 1,000 students without a fixed night-time residence.

FIGURE 2

## **McKinney-Vento Funding and Number of Homeless Students**

SY 2011-12 to SY 2013-14

The Education for Homeless Children and Youth program, established by McKinney-Vento, is the primary source of federal funding for homeless students in elementary and secondary school.



Source: National Center for Homeless Education, "McKinney-Vento Education for Homeless Children and Youth Actual State Funding Allocations, 2001–2016"; National Center for Homeless Education, "Federal Data Summary School Years 2011–12 to 2013–14: Education for Homeless Children and Youth" http://nche.ed.gov/downloads/data-comp-1112-1314.pdf.

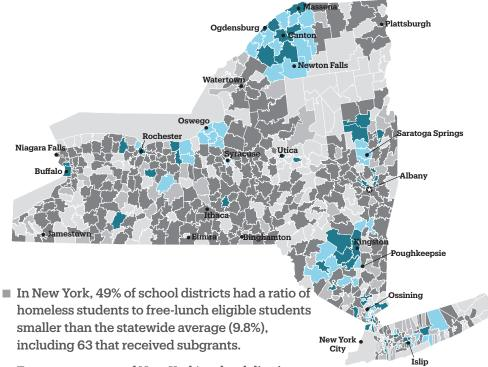
- Since SY 2011–12, New York's McKinney-Vento funding increased less than 1%, to \$4.85 million. Over the same period, the number of homeless students rose 20%, to 116,700. New York had the 15th highest rate of growth in student homelessness nationwide during that time.
- On average, New York received \$41.59 per homeless student in SY 2013–14, down from \$49.99 in SY 2011–12. Nationally, the per-student average for SY 2013–14 was \$49.98.

FIGURE 3

## School Districts Receiving McKinney-Vento Subgrants and Ratio of Homeless Students to Free-Lunch Eligible Students

By School District, SY 2013-14

Comparing the numbers of homeless and low-income students is a way to gauge how well schools are identifying homeless students.



■ Fourteen percent of New York's school districts received McKinney-Vento subgrants, and 87% of the state's homeless students lived in a district with a subgrant. Non-grantees with the most homeless students included Hempstead Union, Patchogue-Medford Union, and Copiague Union School Districts.

#### **Statewide**

Number of districts that received a subgrant:

#### 142

Percent of districts that received a subgrant:

#### **14%**

Number of homeless students:

#### 116,700

Number of students eligible for free lunch:

#### 1.188.886

Ratio of homeless students to free-lunch eligible students: **9.8%** 

#### **Received Subgrant**

Ratio of Homeless Students to Free-Lunch Eligible Students

- Below State Average (<9.8%)
- Above State Average (>9.8%)

## Did Not Receive Subgrant

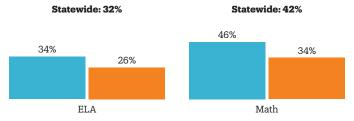
Ratio of Homeless Students to Free-Lunch Eligible Students

- Below State Average (<9.8%)
- Above State Average (>9.8%)
- Data Unavailable

Source: U.S. Department of Education. "Homeless Student Enrollment Data by Local Educational Agency: School Year 2013-14" http://www2.ed.gov/about/inits/ed/edfacts/data-files/school-status-data.html; National Center for Education Statistics. "Local Education Agency (School District) Universe Survey Data" https://nces.ed.gov/ccd/pubagency.asp.

### Proficiency in 3rd Grade English Language Arts (ELA) and Math

Student performance in third grade is a strong predictor of high school graduation, and has been shown to be affected by family and socioeconomic factors.

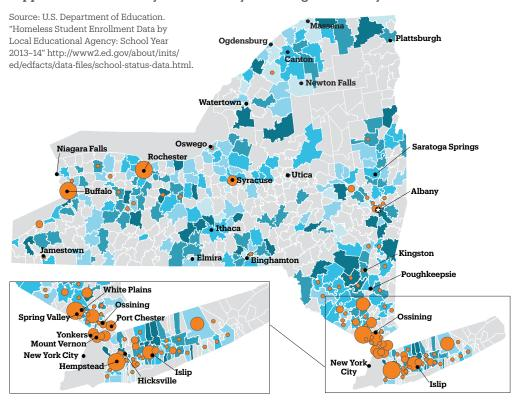


- Districts with below-average rate of student homelessness ■ Districts with above-average rate of student homelessness
- Source: U.S. Department of Education, "Homeless Student Enrollment Data by Local Educational Agency: School Year 2013-14" http://www2.ed.gov/about/inits/ed/edfacts/data-files/school-status-data.html; New York State Education Department, "3-8 ELA & Math Assessment Data - 2013-2014" https://data.nysed.gov/downloads.php.
- In districts with an above-average rate of student homelessness, 34% of third graders were proficient in math, compared to 46% of students in districts with a below-average rate. In ELA, 26% of third graders in districts with an above-average rate of student homelessness were judged to be proficient, compared to 34% in areas with a below-average rate.
- Island Park Union Free School District on Long Island had the highest passing rates among non-NYC districts with above-average homelessness, with 71% of third graders proficient in math and 47% proficient in ELA.

#### Homeless Students with Disabilities and Homeless Students with Limited English Proficiency

By School District, SY 2013-14

Students with disabilities or limited English proficiency are eligible for additional support services but may have difficulty accessing them if they are homeless.



- In seven school districts, over 50% of homeless students were identified as having a disability.
- Outside of New York City, two districts had over 400 homeless students with limited English proficiency, and in three school districts over 50% of all homeless students had limited proficiency.

#### Statewide

Number of homeless students with disabilities:

#### 24,724

Percent of homeless students with disabilities:

Percent of all students with disabilities:

#### **17%**

Number of homeless students with limited English proficiency:

Percent of *homeless* students with limited English proficiency:

Percent of all students with limited English proficiency:

#### **Number of Homeless Students with Limited English Proficiency**

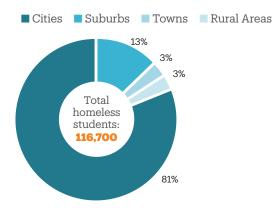
- 3-15
- 16 37
- 38-73
- 74-140
- 141-456

#### **Percent of Homeless Students with Disabilities**

- 7.3%-16.9% 30.1%-40.3%
- 17.0%-23.0% 40.4%-66.6%
- 23.1%-30.0% Data Unavailable

#### Where Homeless Students Live, by Population Density

Families in rural areas or small towns often have fewer shelters or services to turn to for assistance.



- In New York, 81% of homeless students lived in urban school districts, including over 7,000 students who lived outside of New York City. Among suburbs, six districts had over 500 homeless students each (Hempstead Union, William Floyd Union, Newburgh City, Mount Vernon, Brentwood Union, and Yonkers City).
- Homelessness was disproportionately seen in New York's urban areas. Despite enrolling 46% of the total student population in the state, these districts accounted for 81% of all homeless students.

Source: U.S. Department of Education. "Homeless Student Enrollment Data by Local Educational Agency: School Year 2013-14" http://www2.ed.gov/about/inits/ed/edfacts/ data-files/school-status-data.html; U.S. Department of Education. "NCES Common Core of Data Local Education Agency Universe Survey: School Year 2013-14" https:// nces.ed.gov/ccd/pubagency.asp. New York State Technical and Education Assistance Center for Homeless Students. "SIRS Data on Student Homelessness: 2013-14" http:// www.nysteachs.org/info-topic/statistics.html.

Homeless students are too often overlooked by policy-makers when talking about education policy. Improving outcomes and supports for homeless students reduces the burden on teachers, parents, and schools who struggle to help students cope with the trauma of homelessness along with the challenges of poverty.

#### Questions for educators and state/local legislators to consider:

- Do you know how many homeless children live in your town? In your state?
- Is your school district a McKinney-Vento grantee? How much funding does it receive? How is it used?
- What supports are being provided to help homeless children toward better educational outcomes?
- Are the challenges that homeless students face, such as chronic absenteeism and difficulty traveling to and from school, being addressed?
- Are the educational needs specific to homeless students being identified?
- Does your public school have a dedicated liaison whose priority and focus is the needs of homeless students?
- Do schools coordinate with the shelter system or service delivery system?
- Are homeless students being granted access to services to which they are entitled (e.g. transportation, tutoring, special education, health care, food)?

#### Data tables for the figures seen here will be available at www.ICPHusa.org starting in January 2017.

(1) New York's local education agencies include charter schools, regional education service agencies, and other state agencies that cannot be mapped but are included in all other data analysis. District maps of New York City are not included but can be found in the Institute for Children, Poverty and Homelessness's On The Map: The Atlas of Student Homelessness in New York City. (2) Unless otherwise noted, statewide data is from National Center for Homeless Education, "Federal Data Summary School Years 2011-12 to 2013-14: Education for Homeless Children and Youth" http://nche.ed.gov/downloads/data-comp-1112-1314.pdf; National Center for Homeless Education, "New York" http://profiles.nche.seiservices.com/StateProfile.aspx?StateID=40. (3) "Doubled-up" refers to homeless students identified as staying with others when they were initially found eligible under McKinney-Vento law.



www.ICPHusa.org

ICPH is an independent, New York City-based public policy organization that works on the issues of family homelessness and poverty.

Ralph da Costa Nunez, PhD

Erwin de Leon, PhD

Josef Kannegaard

Jenna Davis

Chloe Stein

Joanne King media@ICPHusa.org



@ICPH\_homeless





